Mens Size Guide:

Body Length

Measure your total height, from the floor to the top of your head.

Chest

Measure around the fullest part, across chest points, keeping the tape horizontal.

Waist

Measure around the narrowest part (typically the small of your back and where your body bends side to side), keeping the tape horizontal.

Нір

Measure around the fullest part of your hips keeping the tape horizontal.

Centre Back Sleeve

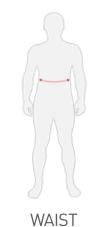
Measure straight from centre back neck to shoulder point, and from shoulder point to wrist with the arm in a relaxed position.

Inseam

Measure from top of inside thigh to bottom of ankle, while standing with straight legs.

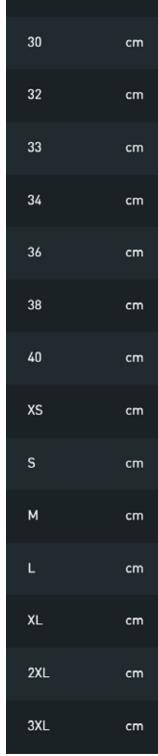
Visual Guide





CENTRE BACK SLEEVE





Sizes

28







HIP

INSEAM



Lower Body

Unit

cm

cm 🗸	Waist	Inseam
	71	81
	76	86
	81	86
	83.5	86
	86	86
	91	91
	96	91
	101	91
	80	77
	84	79
	90	81
	96	83
	104	85
	112	87
	114-122	89.5-91

Upper Body

Sizes	Unit: cm 🗸	Bodylength	Chest	Waist	Нір	Inseam	CB Sleeve
xs	cm	170	93	80	92	77	79.7
S	cm	174	97	84	96	79	81.7
м	cm	178	103	90	102	81	84.6
L	cm	182	109	96	108	83	87.5
XL	cm	186	117	104	116	85	90.6
2XL	cm	190	125	112	124	87	93.7
3XL	cm	192-195	128-136	114-122	128-136	89.5-91	96-98

16

Womans Size Guide:

Body Length

Measure your total height, from the floor to the top of your head.

Chest

Measure around the fullest part, across chest points, keeping the tape horizontal.

Waist

Measure around the narrowest part (typically the small of your back and where your body bends side to side), keeping the tape horizontal.

Нір

Measure around the fullest part of your hips keeping the tape horizontal.

Centre Back Sleeve

Measure straight from centre back neck to shoulder point, and from shoulder point to wrist with the arm in a relaxed position.

Inseam

Measure from top of inside thigh to bottom of ankle, while standing with straight legs.

Visual Guide

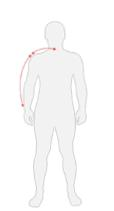


BODY LENGTH





WAIST

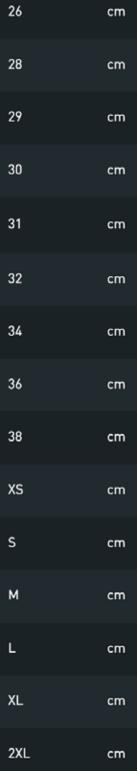


CENTRE BACK SLEEVE



HIP

INSEAM



Lower Body

Sizes

AU	NZ	SA
----	----	----

Un

cm 🗸	Waist	Inseam
	66	71
	71	81
	73.5	76
	76	86
	78.5	86
	81	86
	86	86
	91	86
	96	86
	68	74.5
	72	76.5
	76	78.5
	82	80.5
	90	82.5
	98	84.5

Upper Body

Sizes	Unit: cm 🗸	Bodylength	Chest	Waist	Нір	Inseam	CB Sleeve
XS	cm	160	86	68	94	74.5	74
S	cm	164	90	72	98	76.5	76
м	cm	168	94	76	102	78.5	78
L	cm	172	100	82	108	80.5	82
XL	cm	176	108	90	116	82.5	85
2XL	cm	180	116	98	124	84.5	88

17